

EXPRESS 1-25 EXPRESS 1-70

Quarterly Report FY 2016/2017, Q1 July 2016–September 2016

November 2016



Table of Contents

Α.	INTRODUCTION	2
В.	SUMMARY OF EXPRESS LANES TRAFFIC	2
C.	REVENUE	9
D.	OPERATIONAL INCIDENTS	9
E.	TSA Performance Standards	10
F.	TRAFFIC REPORTS	12
1. N	North I-25 Segment 2 Express Lanes Project:	12
2. I-	-70 Mountain Express Lane Project:	14
APPENDI	IX -A	16
Operatio	onal Incidents	16



A. INTRODUCTION

This quarterly report draws upon data from July 1, 2016, through September 30, 2016 (the "Quarter" or "Q1"), on the North Interstate 25 (I-25) Segment 2 Express Lanes Project and the Interstate 70 (I-70) Mountain Express Lanes Project. The purpose of the report is to provide an overview of the projects' operational performance and key events for the reporting period.

B. SUMMARY OF EXPRESS LANES TRAFFIC

The North I-25 Segment 2 Express Lanes opened for traffic on July 12, 2016. For the period July 12, through July 31st, 2016 the total tolled traffic (AVI and LPT, excluding HOV and Hybrid) was 166,000. The total monthly tolled traffic for August and September was approximately 275,000 trips. The total tolled traffic for the Quarter amounted to 817,509 trips.

The total traffic for the first quarter on the I-70 Mountain Express Lanes amounted to 91,461. It should be noted that the I-70 Mountain Express Lanes do not allow high-occupancy vehicle (HOV) and hybrid discounts.

Summary graphs and charts depicting the trends in traffic volume for the Quarter are provided below.

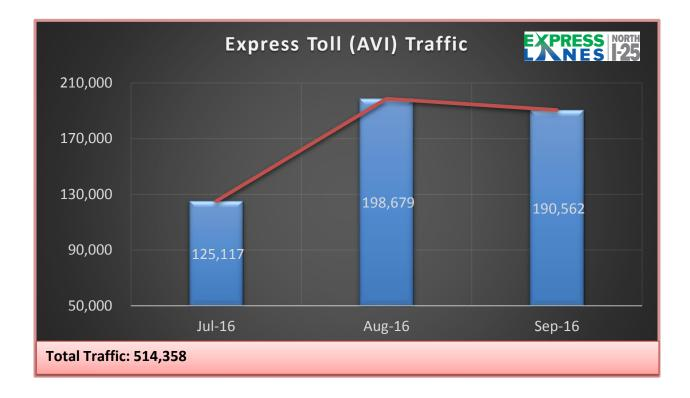


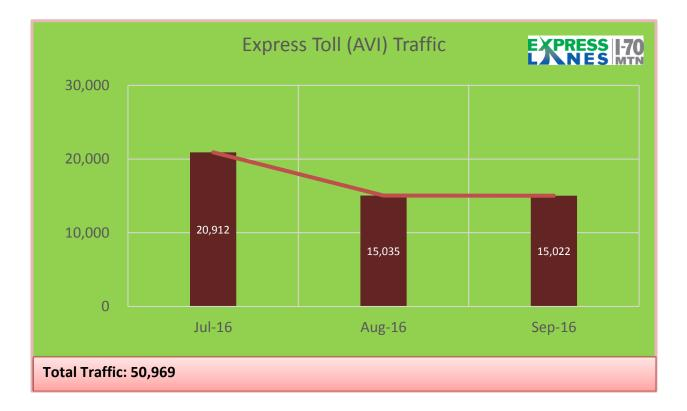




3







4

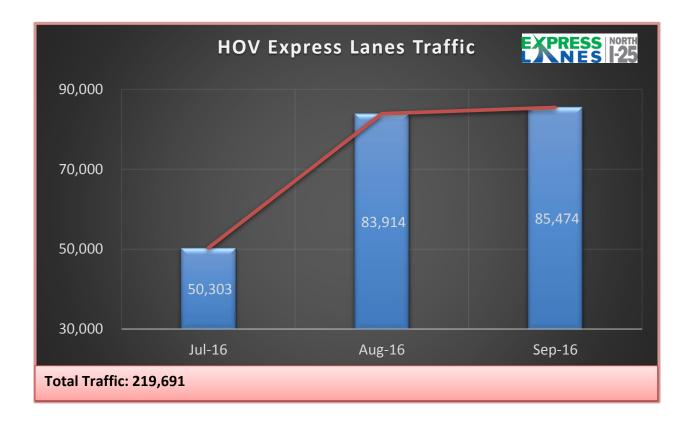


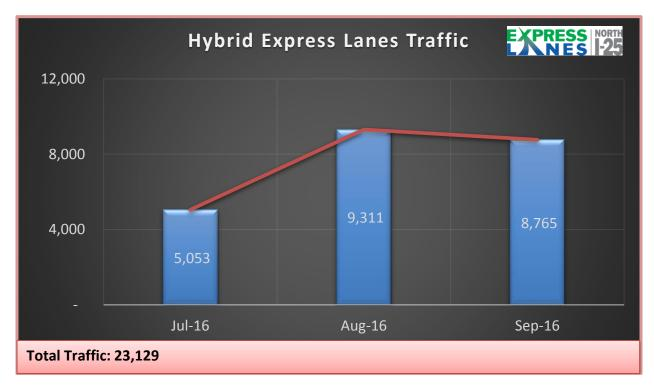






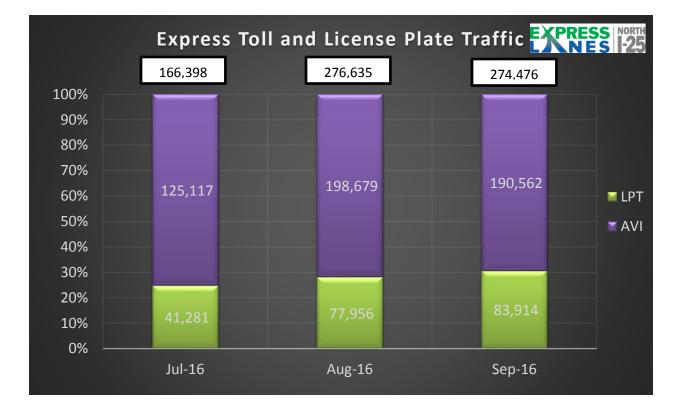


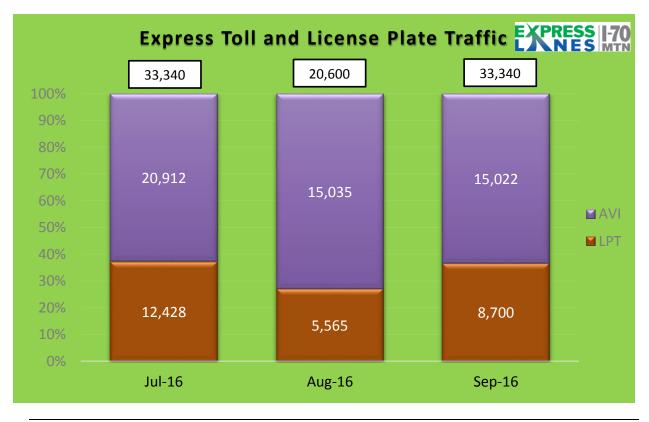




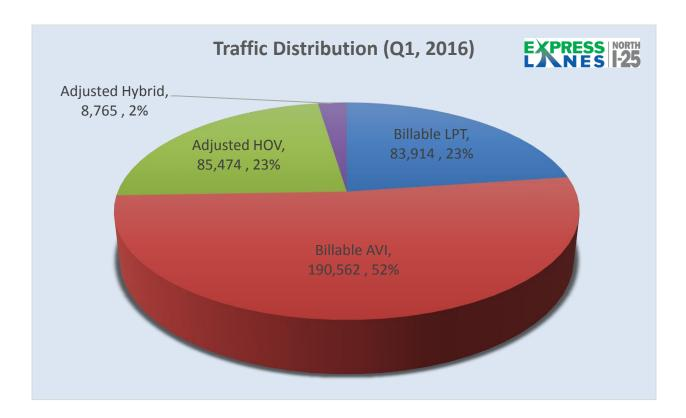
NOTE: I-70 Mountain Express Lanes do not have HOV or hybrid traffic.

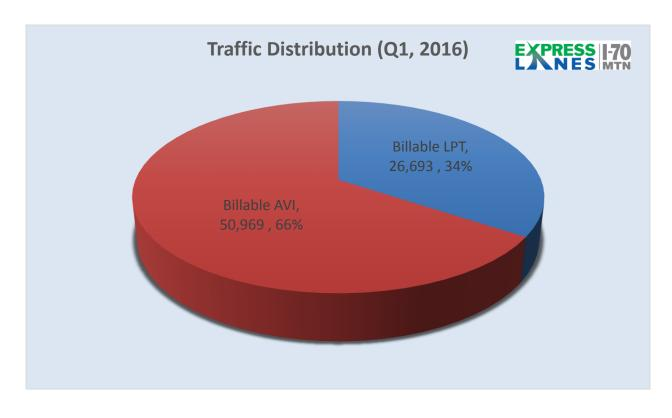












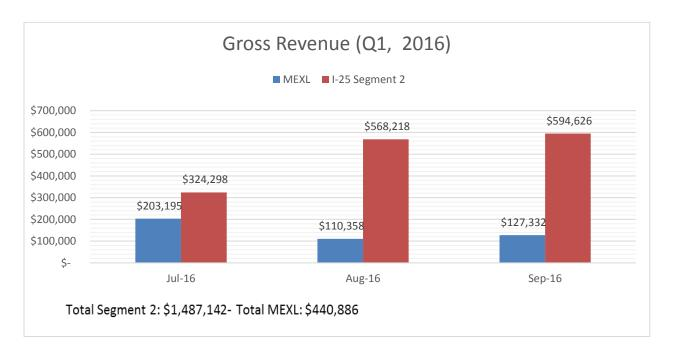


C. REVENUE

The figure below shows gross toll revenue received by HPTE for the North I-25 Segment 2 Express Lanes and the I-70 Mountain Express Lanes.

Gross toll revenue for the North I-25 Segment 2 Express Lanes totaled \$1,487,142 for Q1 of FY2016/2017 and gross toll revenue for the I-70 Mountain Express Lanes totaled \$440,886.

It is important to note that revenue numbers represent the amount of collectable toll revenue that the High Performance Transportation Enterprise (HPTE) expects to receive. There is often a delay between the date the toll transaction occurred and the date the collected toll revenue is submitted to HPTE. For ExpressToll (AVI) this delay may only be a few days. However license plate toll transactions are normally paid several weeks after the LPT toll transaction has occurred. If a customer completes a license plate journey in late June, but pays for it in August, that revenue would be included in the June report.



D. OPERATIONAL INCIDENTS

There were 6 operational incidents during the Quarter on the Mountain Express Lanes. All incidents were accidents without any damage to maintained elements. Details of each incident are provided in Appendix A. I-25 Segment 2 Express Lanes operational incidents will be available the second quarter of the current fiscal year.



E. TSA Performance Standards

September, 2016

ELEMENT	PERFORMANCE REQUIREMENT	TIMETO RESPOND	MONTHLY MEASURE
Customer Contact Line	Telephone line manned during business hours and 24 hour availability of messaging system. Faults to telephone line or message system rectified	1 Month	YES
Inbound Call Service Level	70% of all inbound calls should answered in 30 seconds or less	1 Month	79.6%
Customer Driven Management Surveys	Maintain an average of 4.0 or better on a scale of 1.0 to 5.0 on CDM customer service survey results	1 Month	4.92
Phone Surveys	Maintain an average of 2.0 or better on a scale of 1.0 to 5.0 on after-call surveys done	1 Month	1.04
Schedule Conformity	Measured according to workforce management software in contact center. Maintain average of 98.5%	1 Month	95.5%
Schedule Adherence	Measured according to workforce management software in the contact center. Maintain average of 94%	1 Month	94.6%
Seconds per Image	Maintain an average of 7.5 seconds per image	1 Month	6.5
Final Image Accuracy	Maintain an image review accuracy rate of 99.6%	1 Month	99.9%
Image Reprocess Rate	Maintain an image reprocess rate of less than 6.5%	1 Month	3.0%



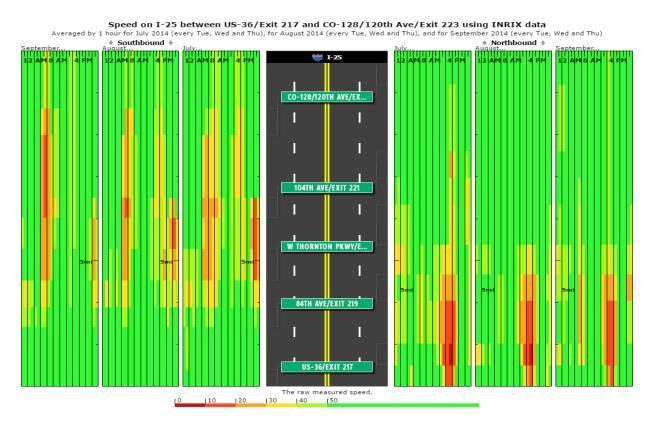
Customer Contact	Requirements for online customer access, email functionality, phone system and IVR system functionality are met.	1 Month	YES
Customer Contact	Comply with standards applicable to the retention of and use of customer records pursuant to Colorado law.	1 Month	YES
Customer Contact	Disclose a privacy policy of Customer Confidential Information to customers in accordance with Colorado law	1 Month	YES



F. TRAFFIC REPORTS

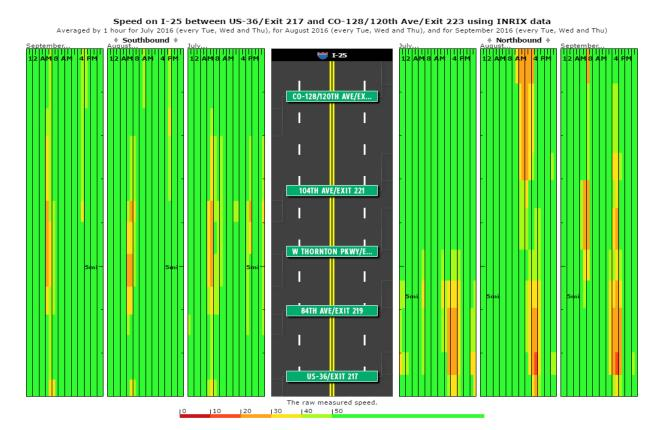
1. North I-25 Segment 2 Express Lanes Project:

The following depicts average mid-week speeds for July, August and September 2014





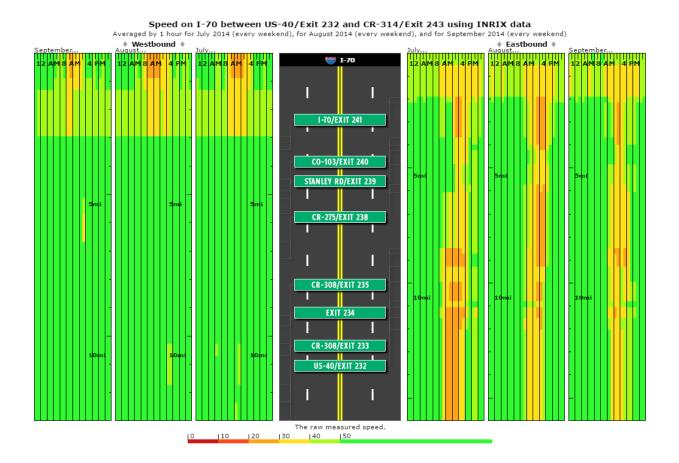
The following depicts average mid-week speeds for July, August and September 2016





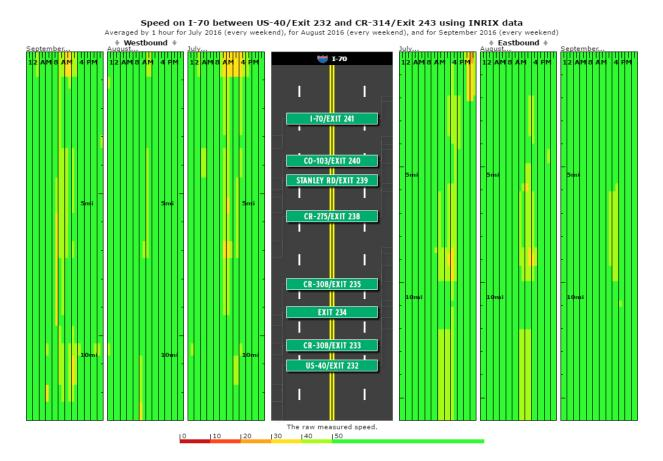
2. I-70 Mountain Express Lane Project:

The following depicts average weekend speeds for July, August and September 2014





The following depicts average weekend speeds for July, August and September 2016





APPENDIX -A-Operational Incidents



Event ID	Road	Direction	Roadway Closure	Location	Event Type	Event Sub Type	MM Start	MM End	Fatality	Hazmat	Event Start Date	Duration
<u>237605</u>	I 70	East	No Lanes Closed	Idaho Springs	Incident	Debris	240.50	240.50	No	No	Jul 2, 2016 10:24:00 AM	16 minutes
<u>237701</u>	I 70	East	No Lanes Closed	West Idaho Springs	Incident	Debris	239	239	No	No	Jul 6, 2016 4:17:00 AM	1 hour 8 minutes
<u>237920</u>	I 70	East	No Lanes Closed	Dumont	Incident	Debris	233.50	233.50	No	No	Jul 11, 2016 10:37:00 AM	28 minutes
<u>238023</u>	I 70	East	No Lanes Closed	Dumont	Incident	Debris	235	236	No	No	Jul 13, 2016 2:13:00 PM	6 minutes
<u>238039</u>	I 70	East	No Lanes Closed	Hidden Valley	Incident	Debris	243	243	No	No	Jul 13, 2016 6:18:00 PM	49 minutes
<u>238419</u>	I 70	East	Partial Closure	Dumont	Incident	Debris	236	236	No	No	Jul 21, 2016 10:47:00 AM	20 minutes
<u>238427</u>	I 70	East	No Lanes Closed	Empire Junction	Incident	Debris	232	232	No	No	Jul 21, 2016 1:39:00 PM	13 minutes
<u>238469</u>	I 70	East	Partial Closure	East Idaho Springs	Incident	Debris	241.50	241.50	No	No	Jul 22, 2016 10:08:00 AM	38 minutes
<u>238531</u>	I 70	East	Partial Closure	Dumont	Incident	Accident	235	235	No	No	Jul 23, 2016 3:32:00 PM	32 minutes
<u>238530</u>	I 70	East	Partial Closure	PPSL I 70 East 235.07 - 235.07	Incident	Accident	235.07		No	No	Jul 23, 2016 3:36:00 PM	28 minutes
<u>238534</u>	I 70	East	Partial Closure	PPSL I 70 East 235.92 - 235.92	Incident	Accident	235.05		No	No	Jul 23, 2016 4:36:00 PM	14 minutes



Event ID	Road	Direction	Roadway Closure	Location	Event Type	Event Sub Type	MM Start	MM End	Fatality	Hazmat	Event Start Date	Duration
<u>238549</u>	I 70	East	Partial Closure	Dumont	Incident	Accident	235	235	No	No	Jul 24, 2016 10:58:00 AM	9 minutes
<u>238548</u>	170	East	Partial Closure	PPSL I 70 East 235.07 - 235.07	Incident	Accident	235.07		No	No	Jul 24, 2016 10:58:00 AM	8 minutes
<u>238552</u>	I 70	East	Partial Closure	PPSL I 70 East 233.40 - 233.40	Incident	Accident	233.40		No	No	Jul 24, 2016 11:51:00 AM	12 hours 8 minutes
<u>238555</u>	I 70	East	Partial Closure	PPSL I 70 East 234.32 - 234.32	Incident	Accident	234.32		No	No	Jul 24, 2016 1:21:00 PM	14 minutes
<u>239288</u>	I 70	East	No Lanes Closed, Partial Closure	Idaho Springs	Incident	Accident	239	239	No	No	Aug 5, 2016 10:59:00 AM	52 minutes
<u>239353</u>	I 70	East	No Lanes Closed	Dumont	Incident	Accident	235	235	No	No	Aug 7, 2016 2:42:00 PM	21 minutes
<u>239357</u>	170	East	No Lanes Closed	Dumont	Incident	Debris	234	234	No	No	Aug 7, 2016 3:41:00 PM	4 minutes
<u>239612</u>	170	East	Partial Closure	West of Dumont	Incident	Debris	234	234	No	No	Aug 14, 2016 10:53:00 AM	44 minutes
<u>239613</u>	170	East	No Lanes Closed	Dumont	Incident	Accident	235	235	No	No	Aug 14, 2016 11:08:00 AM	33 minutes
<u>239625</u>	170	East	No Lanes Closed	Hidden Valley	Incident	Accident	243	243	No	No	Aug 14, 2016 5:20:00 PM	10 minutes
<u>239702</u>	170	East	Partial Closure	Hidden Valley	Incident	Debris	243	243	No	No	Aug 16, 2016 2:46:00 PM	23 minutes
<u>239811</u>	I 70	East	No Lanes Closed	Idaho Springs	Incident	Debris	240	240	No	No	Aug 19, 2016	18 minutes



Event ID	Road	Direction	Roadway Closure	Location	Event Type	Event Sub Type	MM Start	MM End	Fatality	Hazmat	Event Start Date	Duration
											3:32:00 PM	
<u>239846</u>	I 70	East	No Lanes Closed	1 mile west of Dumont	Incident	Accident	234.50	234.50	No	No	Aug 19, 2016 7:43:00 PM	1 hour 8 minutes
<u>240082</u>	I 70	East	Partial Closure	PPSL I 70 East 234.05 - 234.05	Incident	Accident	234.05		No	No	Aug 27, 2016 2:49:00 PM	11 minutes
<u>240250</u>	I 70	East	No Lanes Closed	Hidden Valley	Incident	Debris	243	243	No	No	Aug 31, 2016 6:00:00 PM	25 minutes
<u>240422</u>	I 70	East	Partial Closure	Dumont	Incident	Accident	235	235	No	No	Sep 5, 2016 10:27:00 AM	25 minutes
<u>240435</u>	I 70	East	Partial Closure	Dumont	Incident	Accident	234.50	238	No	No	Sep 5, 2016 4:14:00 PM	34 minutes
<u>240449</u>	170	East	No Lanes Closed	West Idaho Springs	Incident	Debris	239.65	240	No	No	Sep 6, 2016 7:40:00 AM	7 minutes
<u>240559</u>	I 70	East	Partial Closure	West of Idaho Springs	Incident	Accident	239	239	No	No	Sep 8, 2016 2:40:00 PM	14 minutes
<u>240648</u>	I 70	East	No Lanes Closed	Dumont	Incident	Accident	235	235	No	No	Sep 11, 2016 5:00:00 PM	8 minutes
<u>240753</u>	I 70	East	Partial Closure	Fall River	Incident	Accident	238	238	No	No	Sep 14, 2016 10:16:00 AM	28 minutes
<u>240777</u>	I 70	East	No Information Available, Full Closure	Dumont	Incident	Accident	235	235	No	No	Sep 14, 2016 9:26:00 PM	1 hour 22 minutes
<u>240884</u>	I 70	East	No Lanes Closed	Dumont	Incident	Accident	234	234	No	No	Sep 18, 2016 12:17:00 PM	5 minutes



Event ID	Road	Direction	Roadway Closure	Location	Event Type	Event Sub Type	MM Start	MM End	Fatality	Hazmat	Event Start Date	Duration
<u>241046</u>	I 70	East	Partial Closure	Empire Junction on Ramp	Incident	Debris	232	232	No	No	Sep 21, 2016 1:42:00 PM	8 minutes
<u>241050</u>	I 70	East	No Information Available	Empire Jct	Incident	Debris	234	234	No	No	Sep 21, 2016 2:34:00 PM	22 minutes
<u>241088</u>	I 70	East	No Lanes Closed	Empire Junction	Incident	Accident	232	232	No	No	Sep 22, 2016 1:45:00 PM	47 minutes
<u>241182</u>	I 70	East	No Lanes Closed	West of Dumont	Incident	Accident	233	233	No	No	Sep 24, 2016 5:00:00 PM	29 minutes